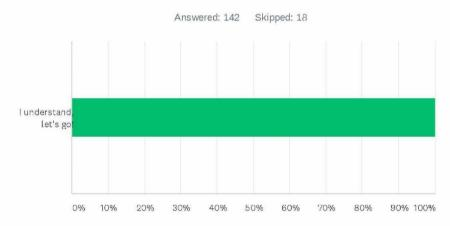
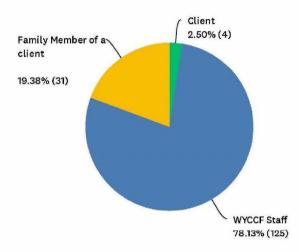
Q1 It is important to realize, that there are no wrong answers. Whatever your answer is, is a good answer, because we want to know how you feel about it. You also don't have to fill in your name. The survey is 100% anonymous. This means that we can't see your specific answers, only the combined answers of all the participants together. So please be as honest as possible!



ANSWER CHOICES	RESPONSES	
I understand, let's go!	100.00%	142
TOTAL		142

## Q2 What are you?

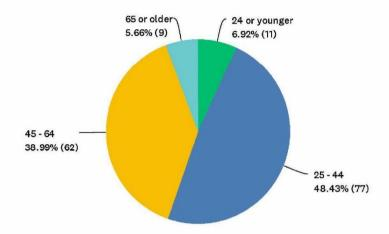
Answered: 160 Skipped: 0



ANSWER CHOICES	RESPONSES	
Client	2.50%	4
WYCCF Staff	78.13%	125
Family Member of a client	19.38%	31
TOTAL		160

## Q3 How old are you?

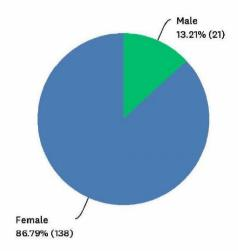
Answered: 159 Skipped: 1



ANSWER CHOICES	RESPONSES	
24 or younger	6.92%	11
25 - 44	48.43%	77
45 - 64	38.99%	62
65 or older	5.66%	9
TOTAL		159

## Q4 Are you male or female

Answered: 159 Skipped: 1

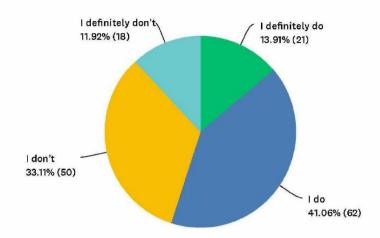


ANSWER CHOICES	RESPONSES	
Male	13.21%	21
Female	86.79%	138
TOTAL		159

WYCCF Vaccine Survey SurveyMonkey

#### Q5 I believe that vaccines prevent people from getting sick

Answered: 151 Skipped: 9

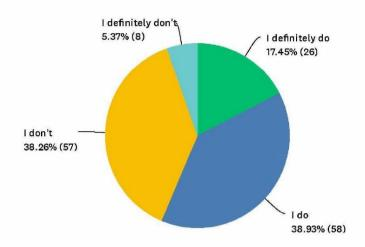


ANSWER CHOICES	RESPONSES	
I definitely do	13.91%	21
I do	41.06%	62
I don't	33.11%	50
I definitely don't	11.92%	18
TOTAL		151

WYCCF Vaccine Survey SurveyMonkey

#### Q6 I believe that vaccines, in general, can be harmful to your health

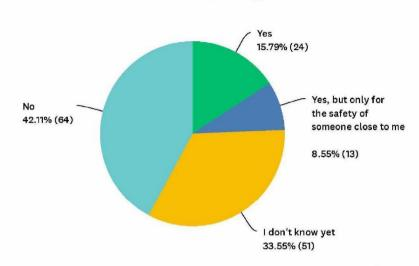
Answered: 149 Skipped: 11



ANSWER CHOICES	RESPONSES	
I definitely do	17.45%	26
I do	38.93%	58
I don't	38.26%	57
I definitely don't	5.37%	8
TOTAL		149

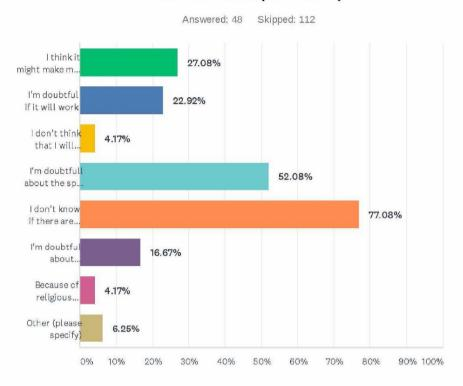
# Q7 If the St. Maarten government would provide a fully tested vaccine for Covid-19, and you would fall in one of the priority groups to receive one, would you take the vaccine?

Answered: 152 Skipped: 8



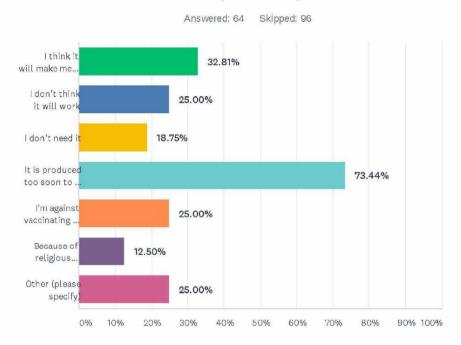
ANSWER CHOICES RESPONSES		
Yes	15.79%	24
Yes, but only for the safety of someone close to me	8.55%	13
I don't know yet	33.55%	51
No	42.11%	64
TOTAL		152

## Q8 What is the reason that you are doubtful about taking the vaccine?(You can mark multiple boxes)



ANSWER CHOICES RESPON		
I think it might make me sick	27.08%	13
I'm doubtful if it will work	22.92%	11
I don't think that I will need it	4.17%	2
I'm doubtfull about the speed that it has been produced in	52.08%	25
I don't know if there are any serious side effects on the long term	77.08%	37
I'm doubtful about vaccinating in general	16.67%	8
Because of religious reasons	4.17%	2
Other (please specify)	6.25%	3
Total Respondents: 48		

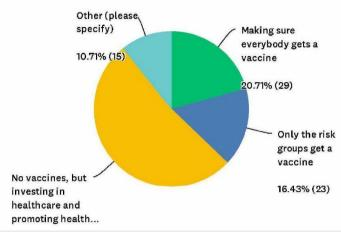
## Q9 What is the reason that you don't want to vaccinate?(You can mark multiple boxes)



ANSWER CHOICES	RESPONSES	
I think it will make me sick	32.81%	21
I don't think it will work	25.00%	16
I don't need it	18.75%	12
It is produced too soon to be safe	73.44%	47
I'm against vaccinating in general	25.00%	16
Because of religious reasons	12.50%	8
Other (please specify)	25.00%	16
Total Respondents: 64		

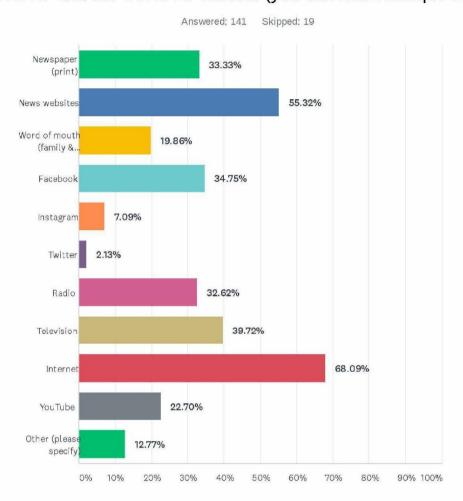
## Q10 The only way to end this pandemic and make everything go back to normal, in my opinion, is:

Answered: 140 Skipped: 20



ANSWER CHOICES	RESPONSES	RESPONSES	
Making sure everybody gets a vaccine	20.71%	29	
Only the risk groups get a vaccine	16.43%	23	
No vaccines, but investing in healthcare and promoting healthy lifestyles	52.14%	73	
Other (please specify)	10.71%	15	
TOTAL		140	

## Q11 What media do you mostly go to, to get your information about the Covid-19 and the Covid-19 vaccine (you can mark multiple boxes)



#### WYCCF Vaccine Survey

#### SurveyMonkey

ANSWER CHOICES	RESPONSES	
Newspaper (print)	33.33%	47
News websites	55.32%	78
Word of mouth (family & friends)	19.86%	28
Facebook	34.75%	49
Instagram	7.09%	10
Twitter	2.13%	3
Radio	32.62%	46
Television	39.72%	56
Internet	68.09%	96
YouTube	22.70%	32
Other (please specify)	12.77%	18
Total Respondents: 141		